



CALI-NEV-HA KEY CLUB BRANDING GUIDE **UPDATED 2020 - 2023**

Created by 2020 - 2023 Communications & Marketing Committee

CNH | KEY CLUB



TABLE OF CONTENTS

- 03. Logos
- 04. Seal
- 05. Wordart
- 06. Pencil
- 07. Font Families
 - a. Font examples
- 09. Colors
 - a. Color code/palette
- 11. Websites
- 12. Additional Material/Safekey
- 13. E-Portfolios
- 14. Videos
- **15. Presentations**
- 16. Social Media
 - a. Dimensions
- 18. Resources

WHAT IS THE IMPORTANCE OF KEY CLUB BRANDING?

The main part of Key Club's branding is the Graphic Standards. Graphic Standards is a set of guidelines created by the California-Nevada-Hawaii Communications & Marketing Committee that aims to maintain consistency in social media content produced by the entirety of CNH. It is a major component to Key Club branding and must be enforced throughout its publications.

It is important to follow graphic standards as it encourages professionalism, raises brand awareness, and ultimately allows content to be identified with CNH.

WHEN SHOULD THEY BE USED?

- Newsletters (Club, Division, District)
- E-Portfolios
- Videos
- Websites (Club & Division)
- Presentations (Training Conferences)

Note: Graphic standards should be used when creating publications that represent the CNH District. However, it is not necessarily enforced on club level.

- Professional Documents
- Meeting Agendas
- Itineraries
- Brochures
- Manuals & Guides

LOGOS Wordart. Seal. Pencil.

You will often notice the CNH Logo, pencil, and wordart on CNH Newsletters, e-portfolios, powerpoint presentations, and more. It is necessary to include these on the cover page of these publications, as it is part of the Key Club branding. This maintains a cohesive and professional look on the CNH Key Club resources and material. You can find the downloadable CNH logo, wordart, and pencil on the CNH Cyberkey under **Resources -> Graphics and Marketing.**

www.cnhkeyclub.org/resources/graphics-and-marketing

The CNH and Key Club International Logos should only be placed on top of solid color, and should not **be intersected** or modified in any way.

Choose either the CNH or the Key Club International Logos in non video content. Both should not be used.





CNH LOGO PLACEMENT

I. $\frac{1}{2}$ " away from the left side of the document. II. Center the logo between the top of the pencil and the top of the page.

III. The minimum seal print size must be 0.75" or 54 pixels wide.

A simple rule of thumb:

Take the width of the outer circle and allow that amount of space all along the logo.



LOGO OPTIONS

I. The Logo can either be in its original colors or black & white.

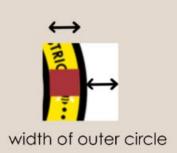




Original

Black and White

CNH DISTRICT Logo guidelines





Transparent White



LOGOS: Wordart. Seal. Pencil.

KEY CLUB LOGO SEAL

The Key Club seal is our traditional logo. You'll see it on official materials —pins, banners, the gong and gavel, certificates and awards. Use it on all of your official stuff, including T-shirts.

As for the California-Nevada-Hawaii District, although the KCI Logo is not required on offiicial documents, you should still follow these guidelines if used.

*Keep note: For T-shirts and all merchandise, if you use the words, "Key Club" or use the Key Club International Seal, you must use an approved vendor. For more info, please contact your Region Advisor.





KCI LOGO PLACEMENT

I. $\frac{1}{2}$ " away from the left side of the document. **II.** Center the logo between the top of the pencil and the top of the page.

III. The minimum seal print size must be 0.75" or 54 pixels wide.

LOGO OPTIONS

I. The Logo can either be in its original colors or black & white.



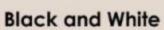


Original

Logos can be located on the CNH Cyberkey.

* Refer to page 3 for more information on CNH and KCI logos.

KEY CLUB INT'L SEAL GUIDELINES





Blue and White

WORDART Monte and Bandi

LOGOS: Wordart. Seal. Pencil.

CNH WORDART

I. "CNH" must be bolded.
II. It must be placed at top right of document.
III. The word art must be expanded by 6pt. or 18% at a 36 pt. size.
IV. The end of the "B" of the word "CLUB" must line up with the beginning of the tip of the pencil.
V. The CNH Wordart cannot be within 6 inches of the Key Club logo.

CNH | KEY CLUB CNH | KEY CLUB 055

EXAMPLES

DO's:

CNH | KEY CLUB

HOW TO BEE A BUSY BEE

Training Event Remarkabee Workshop

Presented By Division 99, Lt. Governor, 2021-2022

CNH California-Nevada-Hawaii Key Club District District Education

As seen above, the wordart is expanded by 6pt and the end of the "B" aligns with the beginning of the tip of the pencil.

DON'Ts:



HOW TO NOT BEE A BUSY BEE

Training Event Remarkabee Workshop

Presented By Division 99, Lt. Governor, 2021-2022

CNH California-Nevada-Hawaii Key Club District District Education

As seen above, the wordart is too big and the end of the "B" DOES NOT aligns with the beginning of the tip of the pencil.



PENC

LOGOS: Wordart. Seal. Pencil.

KEY CLUB PENCIL

I. The pencil must reach across the full width of the document.

II. Only text can overlay the pencil (no logos). The text must also be aligned to the left side of the document.

III. The pencil must be facing right.

IV. Multiple pencils cannot be on top of each other.

V. The pencil can only be placed on the top of the page.

VI. The pencil must be horizontal.

VII. The pencil must be on the first page of all Key Club documents. This does not include graphics, infographics, and media.

VIII. The pencil is $\frac{1}{2}$ " in height with the $\frac{1}{2}$ " triangle.

EXAMPLES

DO's:

CNH | KEY CLUB

HOW TO BEE

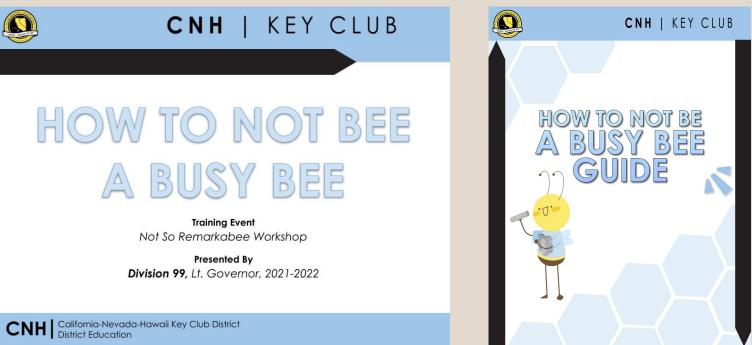
Trainina Even Remarkabee Workshop

Presented By Division 99, Lt. Governor, 2021-2022

CNH California-Nevada-Hawaii Key Club District District Education

As seen above, the pencil is pointed from left to right. It reaches across the ENTIRE width of the page, and it towards the top of the page.

DON'Ts:



As seen above, the wordart is incorrectly place. The pencil doesn't reach the end of the page nor is horizontal.



FONT FAMILIES

Within Key Club, we currently have **six fonts** that fit into the criteria of the graphics standards.

The **official fonts** of Key Club International are Myriad Pro, Century Gothic, Verdana, Garamond Premier Pro, Goudy Oldstyle, and Abril Italic.

The fonts you use **matter**! It is easy to think that type font doesn't matter as we have become very accustomed to focusing on a content or message of words themselves and not what the words look like visually. Depending on the occasion, it is **important** to choose the font that fits the setting.

Please note that using these fonts are **not required on the club levels.** But if you are applying for contests and/or promoting the CNH District & Key Club, you **must** use these fonts.

Display fonts such as Hello Stranger and Shorelines are allowed within CNH, but they **are not acceptable** for International contests.



Myriad Pro

Primary sans serif font

Verdana

Alternate sans serif font



Alternate serif font

Century Gothic

Alternate sans serif font

Garamond Premier Pro

Primary serif font

Abril Display Italic

Optional display font

FONT EXAMPLES

Along with the variety of fonts, it is also important to know when to use them. For example, professional documents such as awards, e-portfolios, and emails require more formal styling fonts such as Verdana or Century Gothic.

However, more **casual** documents such as posters, flyers, agendas, allow for more casual looking fonts such as Walk Around the Block.

While creating graphics it is best to know what type of graphic you are making to be able to utilize the best font for the occasion.



What's Poppin, Busy Bees!

Every other month, there will be HIVE Calls conducted with each of the beehive members. This will be a call just between you and me and will serve as an opportunity to not only develop bee-utiful professional relationships but also provide guidance and check-in wherever necessary.

Attached to this email is a honeycomb that must be filled out!

Buzzin' with Style,

Busy Bee 🚜


California-Nevada-Hawai'i District Key Club International Email: busybee@cnhkeyclub.org Phone: (123) 456-7890

CASUAL DOCUMENTS

CNH | KEY CLUB

DECEMBER MEETING AGENDA | 00.00.21 | ZOOM ID: 999 9999 9999

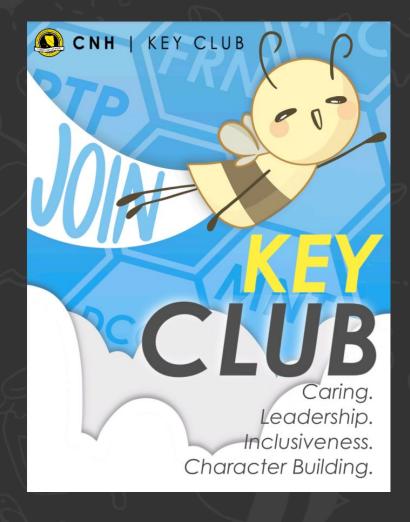
CALI-NEV-HA BUSY BEE COMMITTEE



CNH District Busy Bee Committee Chair Buzzin Bee | buzzinbee@cnhkeyclub.ord







COLORS

Color Codes. Color Palettes.

Color Codes

Colors are **NOT** a part of the graphic standards, meaning you are NOT limited to the colors shown to the right. However, usage of these colors are encouraged in graphics in order to build a brand.

The eleven colors that are shown to the right are recognized as official colors of Key Club International.

The colors that you use matter! It is easy to think that colors don't matter as we have become very accustomed to focusing on the content themselves and not what the words look like visually. In branding, the visual appearance of specific colors can have just as much effect on how a document is received as the content itself.

PANTONE BLACK

PANTONE 158 ORANGE

> PANTONE 187 RED

PANTONE MAGENTA

PANTONE PURPLE

PANTONE 122 YELLOW

If promoting CNH Key Club, it should be the eleven colors seen above. Anything else, it can be customized!



PANTONE CYAN

PANTONE 382 GREEN

PANTONE 7407 C

PANTONE 463 BROWN

Screenshot this slide and use the color drop tool for your graphics!

COLORS


Color Codes. Color Palettes.

Color Palettes.

A color palette is a combination of colors used when designing or creating art. When used correctly, color palettes form the visual foundation of your brand, help to maintain consistency, and make your work aesthetically pleasing and enjoyable to use.

To the right are **few examples** of some color palettes that you can use. Feel free to use other palette colors of your choice by exploring the internet.

It is **recommended** that you use palettes that compliment the themes of your designs, such as the seasons. It is **important** to remember that this is optional but can definitely be used to better improve the art that you create.





PAGES **OVERVIEW**

Below are the core pages that are generally required but you are **not** limited to using.

- I. Home Page (Slideshow, president welcome, introduction to Key Club, etc.)
- Info, Club II. About Page (Club/Division Awards, Division History, etc.)
- III. Events page (DCON, FRN/FRS, RTC, etc.)
- IV. Calendar (Include Club, Division, District & International updates, as well as upcoming events)
- V. Member Service Hours
- VI. Agendas & Meeting Minutes
- VII. Links to Club, Division, & District Newsletters and websites
- VIII. Gallery
- IX. Resources (Forms, links, etc.)
- X. Contact Us Page
- XI. Meet The Officers / DLT Page

WEBSITE SANDARDS

Having a club/division website can be a great resource for your members! This gives them an opportunity to explore more about your club/division and find resources quickly!

If you do not have already have a website, it's **highly recommended** that you create one! If you do, then please follow the standards provided. We hope to see you ALL apply for the Distinguished Club or Division Website contest!



Example of CNH Cyberkey Website Cover Page

ADDITIONAL MATERIAL

Below are a few pages that are generally recommended but are completely **optional**.

- I. Member Recognition (Highlight member of the month, officer of the month, etc.)
- **II.** Division Cheers
- III. History of the CNH District and Key Club International
- IV. Archive of Information
- V. BEE CREATIVE !!

ENFORCING SAFEKEY

No personal information such as phone numbers should be included in websites.

Emails are acceptable if they are emails created for Key Club.



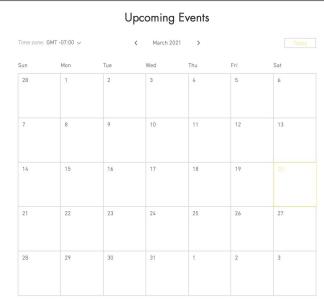


ARCHIVE

DCM AGENDAS



SANTA TERESA KEY CLUB



Sign Up Forms STKC Quick Links

RESOURCES

FOR OUR CLUB OFFICERS

PRESIDENTS AND VICE PRESIDENTS

Want to find more resources to make the most of your term? Check out CNH's President and Vice President resources!



DISTRICT RESOURCES

Region 17 Royals

A region is a grouping of divisions within an area.

Division 12 East Superheroes (LTG: Emily Vu) Division 12 South Supervillains (LTG: Andrew Nate De Guzmar Division 12 West Super Troopers (LTG: Lion Park) Division 34 North Aqua Apes (LTG: Kristen Carpio) Division 34 South Purple Penguins (LTG: Cheryl Bai) Division 43 Tigers (LTG: Caitlenn Frogunga)

Division 12 South Supervillains A division is a grouping of clubs in an area.

The Lieutenant Governor leads the division with the assistance of a leadership team – executive assistant(s), news editor, and task coordinators.

Each division has a mascot... The mighty Supervillains are Divison 12 South's mascot!

Division 12 South schools consists of... Andrew Hill Ann Sobrato Evergreen Valley Leland Oak Grove Pioneer Santa Teresa Silver Creek



E-PORTFOLIOS

Format. Recognition. Examples.

Format

- I. 8.5 in x 11 in (standard document) II. Cover Page
 - a. Must have photo of applicant (if needed)
 - b. Include the applicant/club name, term, division, and region
 - c. Pencil, logo, and wordart
 - **d.** Follow the appropriate fonts
 - e. Nomination Form
 - f. Statement of nominee (if needed)
 - g. Submit your compressed PDF file in an email by the deadline to the Recognition Archive.

Recognition

Remember to follow the rubric when applying for contests! Updated rubrics are available on the CNH Cyberkey! Good luck, Bees!

EXAMPLES



ne! I hope everyone is doing well. Attached below is my distinguished bee award e portfolio. If there are any questions or concerns please let me know

Busy Bee on California-Nevada-Hawaii Key Club District Key Club International E-mail: busy.bee@cnhkeyclub.org Call/Text: (123) 456-7891

| | CNH KEY CLUB |
|---|------------------|
| Γ | Automatica (|
| 1 | DistinguishedBee |

You can find a template: HERE For more information on contests, please contact the Member Recognition Chair: mr.chair@cnhkeyclub.org

DISTINGUISHED BEE

NOMINEE INFORMATION

TABLE OF CONTENTS

| ITEM | FOCUS AREAS | START PAGE |
|-----------------|------------------------------|------------|
| Cover Page | | 1 |
| Nomination Form | | 2 |
| Section 3 | Letters of Recommendation(s) | 4 |
| Section 4 | Bee Checklist | 8 |
| Section 5 | Proof of Attendance | 10 |
| Section 6 | Club Directory | 12 |
| Section 7 | Monthly Report Forms | 15 |
| Section 8 | Duties | 24 |
| Section 9 | Communication | 35 |
| Section 10 | Missellaneous | 10 |

STATEMENT OF NOMINATION

be completed on this page, and/or should this Secretary be recognized?

VIDEO STANDARDS

Resolution. File Types. Credit.

- I. Minimum resolution
 - A. Resolution must be 1280x720 or above; 720p or up (1080p highly suggested)
- II. Proposed default file types
 - **A.** .mp4 + .mov
- III. All text must follow graphic standards
 - A. Text needs to be straight (no slanted/diagonal)
- IV. CREDITS
 - A. Video footage sources (if not your own original footage)
 - B. Stock/Not-free pics
 - **C.** Music (copyright-free song or an original piece)
 - 1. Make sure to specify in the description
 - 2. If the video is posted on the platform of Tiktok or Reels, the music MUST be posted from the original artist
 - D. ALL VIDEOS MUST BE HORIZONTAL
 - Unless specified

 (i.e. IGTV, IG Stories, Tik-toks, etc.)

EXAMPLES



THANK YOU!

SOCIALS

Cnh_keyclub CNH Key Club CNHKeyClub



DONT FORGET TO SUBSCRIBE!

The graphics above use the correct sizing, promotes CNH Key Club, uses the graphic standard fonts, and is horizontal. To watch the video, please view: <u>HERE</u>

YOU CYBERKEY! cnhkeyclub.org DVME CONTACT dvme@cnhkeyclub.org

POWERPOINT PRESENTATIONS

Below are the requirements for the general powerpoint presentations. Please note: these will be enforced on the division/region/district level, especially training conferences and events.

- I. General Presentation Format
 - A. Sizing: Standard (4:3)
 - B. Subtitle font: 40pt
 - C. Bullet point font: 27pt
 - **D.** Sub-bullet point font: 24pt
 - E. Supporting bullet points fonts: 21pt
- II. Cover Page
 - A. CNH Logo
 - **B.** Pencil
 - **C.** Wordart
 - **D.** Name of presenter & training event

III. Acknowledgement Page

- A. Who has edited the document throughout the years
- IV. Contact Page

You can find a template: <u>HERE</u>

EXAMPLES



CNH | KEY CLUB




Sample Cover Page

QUESTIONS? COMMENTS? CONCERNS?



CONTACT ME

Insert Email and Point of Contact



CNH Training Event Name (ex: Officer Training Conference) Presentation Title (ex: Key Club 101)

Sample Contact Page

SUBTITLE (40 pt.)

- Bullet Point 1 (27pt)
 - Sub bullet (24 pt)
 - Supporting bullets (21 pt)



CNH Training Event Name (ex: Officer Training Conference) Presentation Title (ex: Key Club 101)

Sample Content Page

Acknowledgements

The CNH Key Club District would like to acknowledge the following individuals who have contributed to this presentation over the years.

Buzzin Bee, Honey Hive Coordinator, 2018-2019 Honey Bee, Honey Hive Coordinator, 2019-2020 Yellow Bee, Honey Hive Coordinator, 2021 - 2022

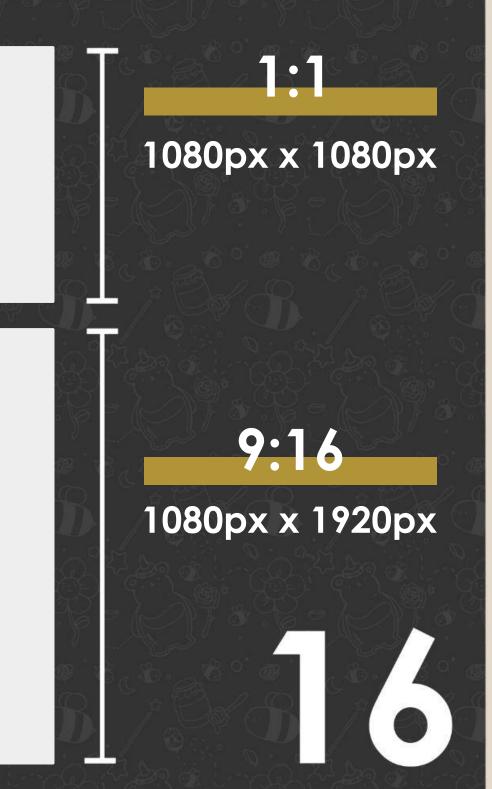


CNH California-Nevada-Hawaii Key Club District District Education

Sample Acknowledgement Page

SOCIAL MEDIA STANDARDS

Post & Story Dimensions.



INSTAGRAM DIMENSIONS

I. Square image (1080px x 1080px or 1:1 ratio) A. Should not be stretched out horizontally or vertically

STORIES/TIKTOK DIMENSIONS

I. 9:16 ratio (1080px x 1920px) **A.** Should not be stretched out horizontally or vertically



SOCIAL MEDIA STANDARDS Safekey. Content.

Q Search music Cancel Saved For You Browse double take (\mathbf{b}) dhruv moonlight 🖪 (\mathbf{b}) dhruv 놀이공원 Amusement Park (\bullet) BAEKHYUN Attracted To You lacksquarenkPantheress (\mathbf{b}) PinkPantheress ove Affair (\mathbf{b}) Butterfly lacksquareUMI

I. Songs labeled without E are not explicit, these songs are allowed

II. Songs labeled with an E are explicit, which are not allowed.

Notice the song boxed in red is labeled with an E. which cannot be used because it is explicit.

FOLLOWING SAFEKEY RULES

I. Music Choices

A. No explicit words or profanity allowed in songs

II. Posts

A. What's Not Okay

- 1. No profanity or explicit words
- 2. Views on a topic that can lead to conflict
- B. What is Okay
 - **1.** Post positive and friendly messages
 - 2. Appropriate photos

CONTENT

I. Promotional for events

- A. Explain how events (FRS, FRN, DCON, OTC, RTC, etc.) are beneficial besides "meeting friends"
 - PTP, learning leadership skills, etc.)
- II. Fundraising
 - A. Strictly cannot use words such as "sell" or "buy" because Key Club is a non profit organization
 - 1. Use words such as "donating"
- III. Educational/Informational Materials
 - A. Utilize the CNH Cyberkey to ensure all information is factual.
 - B. If information is not available on the CNH Cyberkey, check in with the respective officer.



1. Emphasis on the benefits (training, fundraising for

HELPFUL RESOURCES

Below are the some **resources** that will help you along the way while creating your documents, flyers, graphics, videos, and/or websites:

- I. CNH Cyberkey A. <u>HERE</u>
- II. Key Club International Branding Guide A. <u>HERE</u> (Last Updated 2018)
- III. Color Palette Generator
 - A. <u>HERE</u>
- IV. Meeting Agenda Template
 - A. <u>HERE</u>
- V. FREE Drag & Drop Website Builders
 - A. wix.com
 - B. weebly.com
- VI. Download FREE fonts:
 - A. Dafont.com
 - Fontspace.com
 - C. Fontmeme.com
 - D. Abstractfonts.com

We hope that this branding guide was **useful towards your** journey in creating your publications for the California-Nevada-Hawaii Key Club District, as well as Key Club International as whole. By following the key components of this guide, it will allow us promote our district in the **best way** possible.

Thank you for your time in looking through this guide. Your efforts towards following the standards set will be appreciated from the entire district. There will be times where some standards are confusing so if you have any questions, please do not hesitate to reach out. For any questions regarding graphic standards, please contact the following:

Communications and Marketing Committee Chair: cm.chair@cnhkeyclub.org District News Editor: dne@cnhkeyclub.org District Tech Editor: dte@cnhkeyclub.org District Visual Media Editor: <u>dvme@cnhkeyclub.org</u>

This branding guide was updated and created by the 2020 - 2023 **Communications & Marketing Committee!**

2021 CM Chair Britney Sun 2021 DNE Nancy Duong 2021 DTE Luis Silva 2021 DVME Austin Nguyen 2021 D42E LTG Carter Kawaguchi 2021 D04S LTG Derek Ma 2021 D15S LTG Emily Lu

2122 CM Chair Catherine Nguyen 2122 DNE Victor Nguyen 2122 DTE Hannah Su 2122 DVME Alina Ho 2122 D26S LTG Joyce Tong CM Mentor Mr. Chang ADAN Mr. Roberson

2223 CM Chair Amber Zhao 2223 DNE Joanne Do 2223 DTE Ashlyn Wong 2223 DVME Helena Teung-Ouk

Created by 2020 - 2023 Communications & Marketing Committee

